


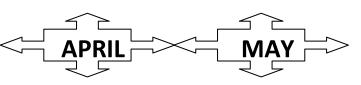




# Syllabus

# Class – NURSERY Session 2018–2019





## **English Written:**

- 1. Pattern Work.
- **2.** Sleeping line.
- 3. Standing Line
- 4. Slanting line.
- 5. Half Circle.
- **6.** English Alphabet A, B & C.

# English Oral: Recognition of alphabets A to E with the help of

### picture and teaching aids Rhymes:-

- 1. Rain, Rain go away.
- **2.** Twinkle Twinkle
- **Opposites Up down**

**Big – Small** 

#### Activity – Recognition Seasonal Fruits & Vegetables and

Colour it.

English Book – P.G. – 2 - 7

#### Hindi Written:

- 1. Pattern work (--- C O 3)
- 2.fcUnq ls fcUnq feykvksA
- 3. v rFkk vk rFkk b fy[kksA

## Hindi Book – P.G.- 2 - 7

Hindi Oral: 1. v rFkk m rd dh igopku fp= o ikB~u lkekxzh }kjk

dfork % 1- eNyh jkuh 2- pank ekek

dgkuh & nks pwgs

# Maths Written:

- **1.** Pattern work
- 2. Trace and write.
- 3. Write the numbers 1, 2, 3.

```
Maths Book – P.G. 2 - 7
```

Maths Oral: Recognition of number 1-5 with the help of teaching aids.

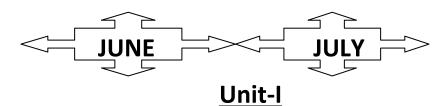
Shape - Circle

# **G.K & Conversation Oral-**

- **1.** Parts of the body name and Days of the week.
- Q.1 What is your name?
- **Q. 2** What is your school's name?
- Q. 3 What is your class Teacher's name?

Note:1. Every Friday activity or drawing.

**2.** Worksheet for every subjects.



# **English Written:**

1. Revision & D, E, F.

English Oral: Recognition of alphabets A to M with picture and teaching aids.

2. Johnny - Johnny. (Rhymes)

**Opposite: - Come – Go , Read – Write** 

Activity :- Draw a line to match the body part to the doing

things- Hand, Ear, Eyes, Mouth, Nose

Hindi Written:

1-v] vk] b] bZ m fy[kksA

Hindi Book – P.G. 8 - 13

Hindi Oral: 1. v ls v% rd dh igpkuA

dfork % 1-esjh Vhpj 2- Mj

Maths Written: Write and Revision 4, 5, 6, 7

Maths Book – P.G. 8 - 13

Maths Oral:

1. Learn and Count 1-10 with the help of teaching aids.

2. Shape – Square

**G.K.** : About My Classroom **Conversation**:

- 1. In which class do you Study?
- 2. What is your principal's name?
- 3. What is your Country's name?



<u>Unit-ll</u>

**English Written** 

**1.**G, H, I, J, K.

English Book – P.G. 14 - 20

English Oral: Learn A to M.(With the help of picture)

Rhymes – 1. Me 2. I Love You

**Opposites : - Fat – Thin** 

Happy - Sad

Activity : - Colour It

Day time & Night Time

#### **Hindi Written:**

**1.**Å] \_] ,] ,s fy[kksA & Revision.

Hindi Book – P.G. 14 - 20

Hindi Oral: v ls v% rd

dfork% 1- ckny jktk 2- VsyhQksu

Maths Written: 8, 9, 10 & Revision

#### Maths Book – P.G. 14 - 20

Maths Oral:- Learn the Counting 1-20.

Shape – Triangle /

G.K –

Fruits & Vegetables

#### **Conversation** –

- 1. Which fruit is the king of fruits?
- 2. Which vegetable is the king of vegetables?
- 3. Which vegetable tastes hot?



#### Half Yearly

#### **English Written**

**1.** L, M, N, O, P and revision.

English Book – P.G. 21 - 30

**English Oral:** Learn alphabet A to P.

Rhymes – 1. Thank You

2. Exercise

#### Hindi Written:

1-vks] vkS] va] v% fy[kksA+

Hindi Book – P.G. 21 - 30

Hindi Oral: v ls v% vkSj d ls M- rd-

dfork% 1- irax 2- dn~nw

Maths Written- Revision & Write 11-20

Maths Oral: Counting 1 to 30.

Shape – Oval (

Maths Book – P.G. 21 - 30

G.K.: Domestic & wild animals.

#### **Conversation:**

- a. Which animal is the king of jungle?
- **b.** Which animal give us milk?
- c. Which animal gives us wool?
- d. Which is our national animal?



#### **English Written**

Q, R, S, T & revision.

English Book – P.G. 31 - 40

English Oral: Alphabets A to S.

**Rhymes – 1.** Bunny Rabbit

Hindi Written:

d ls M- rFkk p ls ¥ fy[kksA+

#### Hindi Book – P.G. 31 - 40

Hindi Oral: d ls .k rdA

dfork% 1- आलू 2- बिल्ली के बच्चे

Maths Written- Revision & 21 to 30.

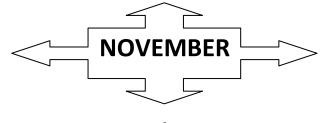
Maths Oral: Learn the Counting 1 to 40. Shape: Half Circle.

Maths Book – P.G. 31 - 40

G.K.: Birds & Flower

**Conversation :** 

- **a.** Which is our national bird?
- **b.** Which is our national flower?



<u>Unit-III</u>

#### **English Written**

**2.** Revision & U, V, W, X.

English Oral: Alphabets A to Z.

#### **Rhymes:-** Revision

**Hindi Written:** V ls .k rFkk r ls u fy[kksA+

Hindi Book – P.G. 41 to 50

Hindi Oral: d ls e rd O;atuks dk KkuA

dfork% 1. तितली

Maths Written- Number 31 to 40 & Revision. Maths Oral: Number – 1 to 50 counting

**G.K.** : Our helpers.

**Conversation:** 

- **a.** Who cuts our hair?
- **b.** Who teaches us in the school?
- c. Who look after the sick?
- **d.** Who catches the robbers?



#### **English Written**

1. Revision & Y, Z.

English Book – P.G. 51 to 56

English Oral: Story telling

Rhymes:- Revision

Hindi Written: i Is e rFkk ; Is 'k rd fy[kksA+

Hindi Book – P.G. 51 to 56

Hindi Oral: d ls K rdA

dfork%& 1- कोयल

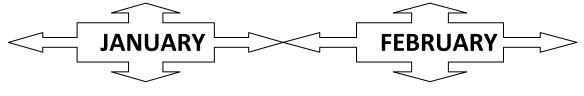
Maths Written- Revision & Number 41 to 50.

Maths Book – P.G. 51 to 56

Maths Oral: Learn the counting 1-70 Shape: Revision G.K.: Colour's name.

**Conversation:** 

- 1. Where do Hindu worship?
- 2. Which is the festival of light?
- 3. Which is the festival of colour?
- 4. Who is our prime Minister?
- 5. Who is our Chief Minister?



<u>Unit-IV</u>

English: Only revision & test Hindi: ष से ज्ञ तक

